DRAWING FOR SEWER LAYING WORK CONSTRUCTION DETAILS

A EXCAVATION

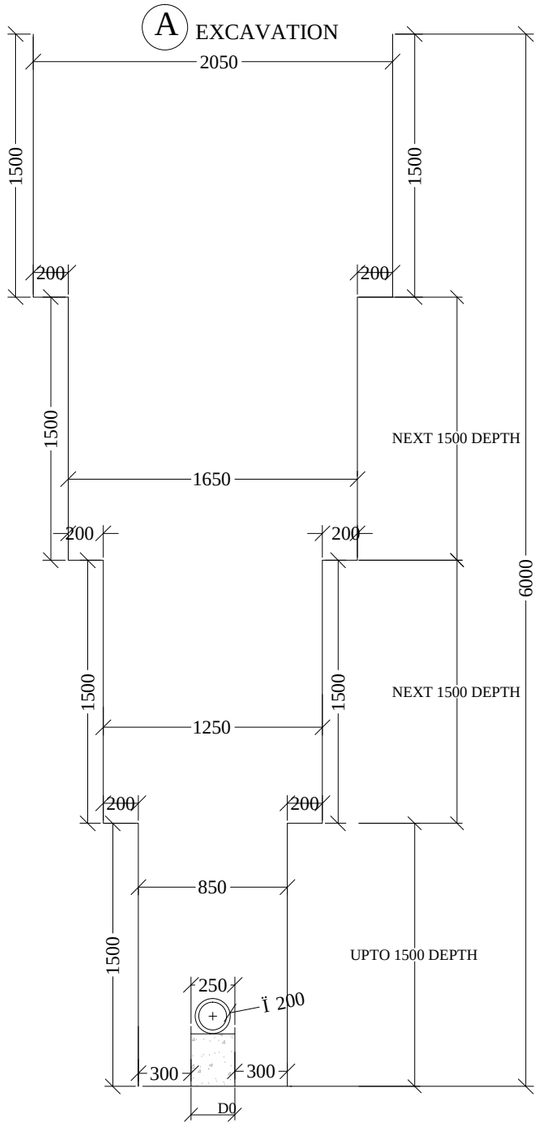

UBOTTOM MOST MIN WIDTH OF TRENCH TO BE PROVIDED IN TOTAL LENGTH OF LAYING OF SEWER AS PER THE DIA. OF PIPE

B BEDDING FOR SEWER LAYING

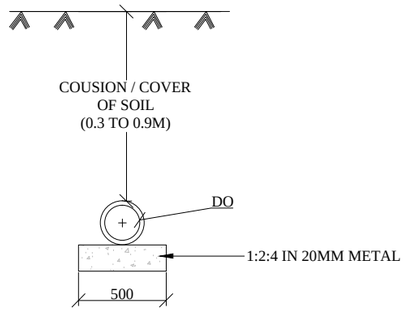

CC BEDDING TO BE PROVIDED IN TOTAL LENGTH OF LAYING OF SEWER

C HAUNCHING FOR SEWER LINE

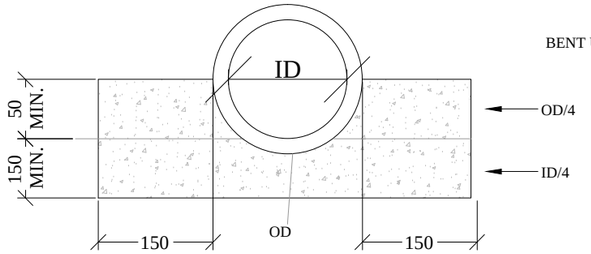

TO BE PROVIDED IN TOTAL LENGTH OF LAYING OF SEWER

D ENCASING OF SEWER

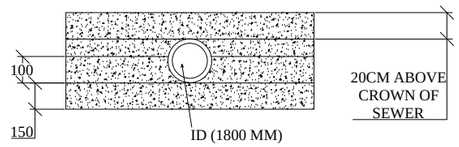

TO BE PROVIDED WHERE COVER ABOVE PIPE IS LESS THAN 0.3 M OR ALIGNMENT THROUGH MARSHY LAND

E DETAILS OF BENCHING & CHANNELS IN MANHOLE

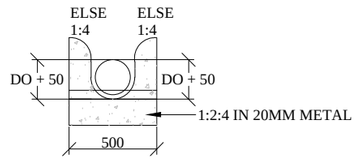

TO BE PROVIDED IN ALL MH3

F MS FOOT REST & ITS FIXING

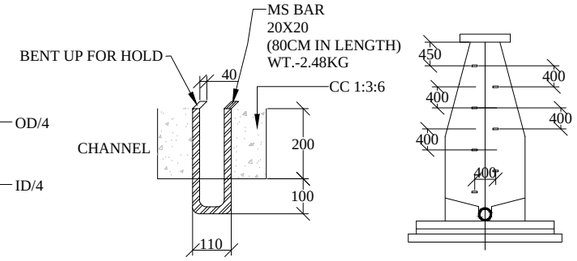

TO BE PROVIDED IN ALL MHS

POSITION OF FOOT REST NEAR OUTLET OF PIPE IN ZIG-ZAG

NOTE :

1. WHERE ROCK IS ENCOUNTERED, CC BEDDING NOT REQUIRED AND PIPES TO BE LAID ON 150MM SAND

D14

N

LEGENDS

SIGNATURE OF OFFICIALS

NAME OF OFFICER	SIGN WITH SEAL

PROJECT NAME:

UJJAIN UNDERGROUND SEWERAGE SCHEME

CLIENT:

COMMISSIONER UJJAIN MUNCIPAL CORPORATION
DIST. UJJAIN (MP)

CONSULTANT:

वाप्कोस लिमिटेड
WAPCOS LIMITED
(भारत सरकार का उपक्रम - जल संसाधन, नदी विकास और गंगा संरक्षण मंत्रालय)
(A Government of India Undertaking - Ministry of Water Resources, River Development & Ganga Rejuvenation)

DRAWING NAME:

DRAWING FOR SEWER LAYING WORK CONSTRUCTION DETAILS

DATE:	SCALE NTS	PAGES :